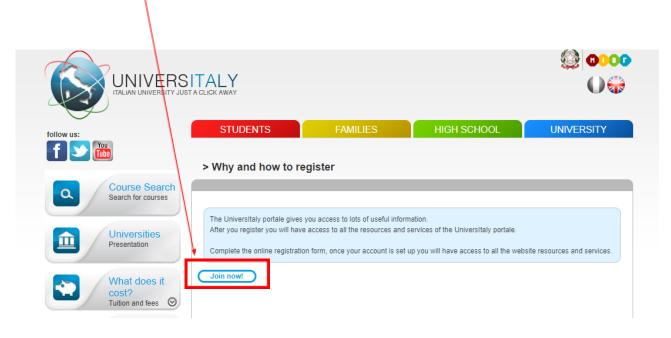
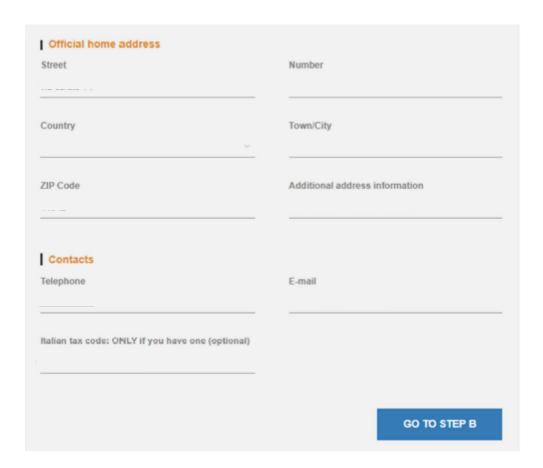
VISA APPLICATION

You first need to **register** to Universitaly (https://www.universitaly.it/index.php/) to get your credentials.



As soon as you have your username and password, **log in** to insert your **personal data**:

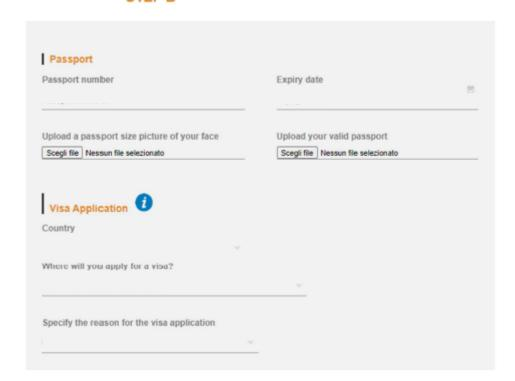
ol / carry out the mobility
Surname
Gender
Town/City of birth
Current Citizenship 2



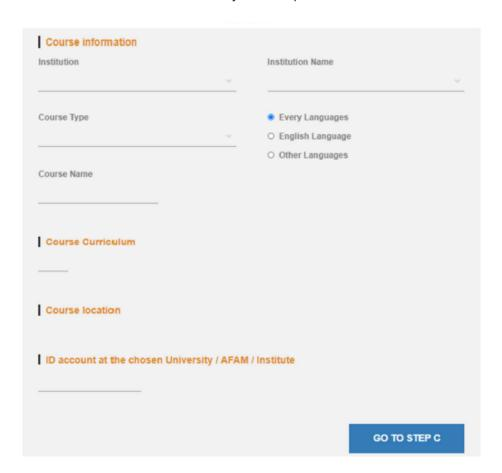
Then you have

- to upload a copy of your passport (indicating passport number and expiry date),
- to upload a picture
- to indicate where and why you will apply for the visa

PRE-ENROLMENT APPLICATION STEP B



and to indicate the **data of the Italian University Course** you wish to attend:



These are the data you have to insert:

Institution: University School for Higher Education and Research

Institution Name: Scuola IMT Alti Studi Lucca

Corse Type: **PhD Program**

English Language

Course Name: PhD Program in ¹

Course Curriculum: 2

Course location: Lucca

ID account at the chosen University/AFAM/Institute: N/A

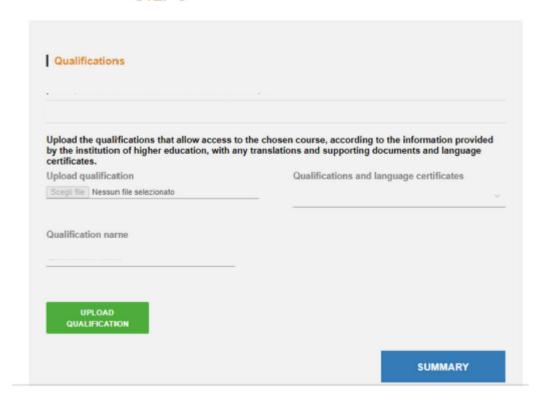
You are then required to upload the **title certificate** and the **transcript of records**:

¹ If admitted to AMCH and/or CCSN, please indicate "Cognitive and Cultural Systems"; if admitted to CSSE and/or ENBA, please indicate "Systems Science".

² Select the track you have been admitted to.

PRE-ENROLMENT APPLICATION





When the application is submitted, we will check it: if all information and data are correct, we will confirm you are admitted to the Program you have indicated and the Italian Embassy/Consulate indicated in your application will be notified and will start evaluating your request.

You can check the status of your application logging in to <u>Universitaly</u>.